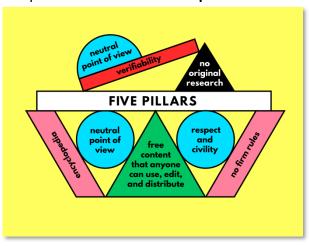




## Using Wikipedia to help with research

## 1. Understand how Wikipedia works:

- Wikipedia is the largest free online encyclopedia in the world.
- ➤ Tens of thousands of **volunteers (Wikipedians)** work together to create, edit and maintain Wikipedia articles.
- ➤ Wikipedians must abide by certain rules and principles in order for their work to be accepted by the Wikipedia community most importantly, information in articles must be verifiable and be presented from a neutral point of view.



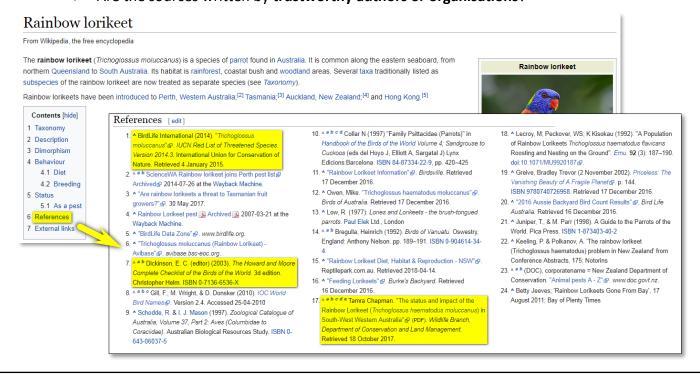
Author: Lfurter

Source: Wikimedia Commons

License: CC BY-SA 4.0

## 2. Look at the **reference / citation list**:

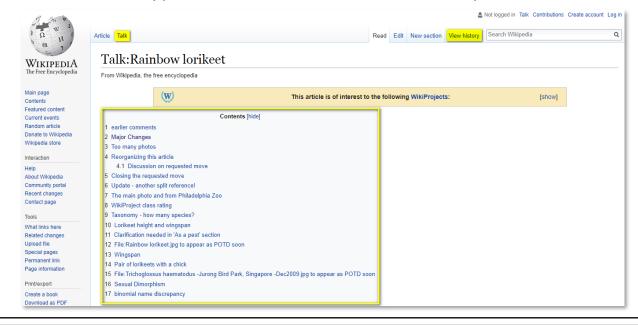
- **How many** sources are there? (only having one or two can signify an article that may not be as reliable as others with more sources)
- Are the sources relatively current and varied?
- Are the sources written by trustworthy authors or organisations?



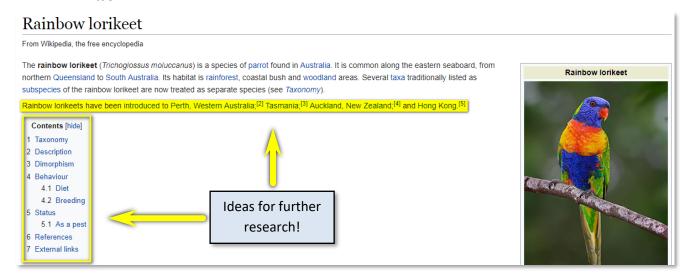




- 3. Investigate the 'Talk' tab and the 'View History' tab:
  - Find out when the last revisions were made and what they were.
  - Find out if any parts of the article have been **discussed** and why.



- 4. Use Wikipedia articles to **begin or continue research**:
  - Use the headings, subheadings and information as ideas for further research.
  - Find other sources that confirm the information in the Wikipedia article.
  - Click links in References list to search the article's sources.
  - As edits can be made at any time to a Wikipedia article, it is much safer to use information from other published sources in your work instead of the Wikipedia article itself.



## Top tip for using Wikipedia!

Remember that Wikipedia is a great tool to help you with your research, but it should never be the one and only source you use for information. As with any research project, you must use a range of reliable, quality sources. Check out our other help resources to guide you.